



aerospace
climate control
electromechanical
filtration
fluid & gas handling
hydraulics
pneumatics
process control
sealing & shielding





Compressed air and gases Cooling Solutions





Protect the Environment

and your Investments

Air or gases from compressors or blowers are often too humid, contaminated or hot to be used in the distribution or production chain without prior treatment.

Aftercoolers can play an essential role in this treatment. The use of high-quality compressed air and gas is essential to ensure the continuity and reliability of industrial processes, the highest quality standards for finished products and the optimization of production costs.

Parker Hiross offers a complete range of solutions for industrial applications including:

- Air and water-cooled aftercoolers,
- Centrifugal or demister separators,
- Refrigeration and adsorption dryers,
- Condensate drains,
- Oil/water separators,
- Compressed air filters
- Water chillers and dry coolers.

Caring for the environment:

Parker Hiross has been awarded ISO14001 certification and puts environmental standards at the heart of its production and design.

The Parker Hiross solutions guarantee:

- Zero pollution risks, due to a refrigeration system developed and accurately tested to avoid any refrigerant loss.
- No water loss, thanks to the use of water in closed circuit;
- Top energy efficiency, reducing electrical energy consumption to a minimum.

A safe investment:

Designed for industrial applications, Parker Hiross solutions ensure:

- Careful energy consumption, by means of the components and technical choices, which aim to reach the maximum energy efficiency and control accuracy in any condition.
- Reduced maintenance, thanks to the high quality approach to product design, commissioning and operation.
- Maximum flexibilty of use in any application;
- High wear-and-tear resistance.

Free your Energy

with the Parker Hiross solutions

aftercoolers separators

Water-cooled Hypercool (1- 200 m³/min)

Air-cooled Hypercool (1-75 m³/min)

Hypersep centrifugal (1 - 210 m³/min)

Hypersep demister (2 - 47 m³/min)

Water-cooled aftercoolers

Hypercool



Aftercoolers can be installed immediately downstream of compressors or blowers in order to remove over 80% of the condensate. Their function is to protect the entire compessed air system or production process, as in addition to removing condensate, they also filter out impurities and control the air temperature, which can be very high at the compressor outlet. A high quality aftercooler properly sized is therefore an excellent investment that can help ensure that the compressed air system works properly thereby guaranteeing the quality of the finished product.

Versions

- Horizontal or vertical version for compact installation
- fixed or removable tube bundles
- carbon steel shell and copper tubes for standard applications
- completely in cupro-nickel for sea water
- completely in stainless steel for aggressive gas and/or water
- carbon steel shell and stainless steel tubes for aggressive air or gas
- For high pressures up to 40 barg and low pressures down to 1 barg (on request models for pressures up to 80 barg are available)

Accessories

- Centrifugal separator
- Demister separator
- Flanges and counterflanges kit

PED approval is offered as standard for all models. Other International pressure vessel approvals available on request.



Hot compressed air passes through the Aftercooler tubes. Cooling water passes around the tubes in counterflow, the internal baffles forcing it to make several passes for increased efficiency. The air is cooled to a temperature which can be as little as 5°C above the cooling water inlet temperature. As the compressed air cools, so liquid condensate is created; this is efficiently removed by a centrifugal or demister separator installed at the Aftercooler outlet.

The range Hypercool

Model with fixed or removable tube bundle for air flow rates from 1.2 to 200 m³/min.



Water-cooled aftercoolers







Fixed configuration with stainless ribbed tubes

Air-cooled aftercoolers

Hypercool



For applications that require less vigorous air cooling, where no water is available, air-cooled aftercoolers can satisfy the most diverse operating requirements. A pneumatic version is also available for explosion-proof installations.

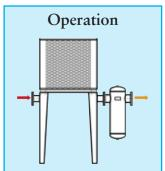
Versions

- modular
- standard with aluminium fins and copper tubes
- all copper (fins and tubes)
- for maritime or aggressive applications with epoxy protection
- low pressure drops design
- pneumatic (for operation without electrical power)
- IP55 protection class (standard ANT040-075)
- 25 barg working pressure (ANT040-075)
- standard maximum air inlet temperature: 150°C (for higher temperatures, special versions are available)

Accessories

- Centrifugal separator
- Flanges and counterflanges kit
- Support legs (for smaller models)

PED approval is offered as standard for all models. Other International pressure vessel approvals available on request.





Hot compressed air passes through the Aftercooler tubes. Ambient cooling air is forced across these tubes by the fan, with fins on the tubes increasing the cooling effect. The air is cooled to a temperature which can be as little as 5°C above the ambient temperature. As the compressed air cools, so liquid condensate created; this is efficiently removed by a centrifugal or demister separator installed at the Aftercooler outlet.

The range Hypercool

Models for air flows from 0,6 to 75 m³/min.

Air-cooled aftercoolers





Available with pneumatic motor for installations where electrical power is either not available or not recommended

Separators

Hypersep centrifugal



Hypersep removes more than 99% of the liquid condensate present in the compressed air network. Hypersep is very compact and easy to install and is offered with a full range of threaded and flanged air connections. It needs no external power source, and it works automatically without any maintenance requirements. Hypersep even removes rust, oil and other impurities, significantly improving the performance of filters and other downstream equipments. The result is reduced maintenance and downtime. Hypersep's low pressure drops configuration keeps system energy costs at a minimum.

Versions

- Horizontal or vertical configuration
- in stainless steel
- for high or low air flow

Accessories

- wall mounting kit
- counterflange kit
- full range of complementary condensate drains (internal, float, timed, electronic)

PED approval is offered as standard for all models. Other International pressure vessel approvals available on request.

Operation centrifugal separator



The moisture-laden air is forced to pass through a directional diffuser which spins the air around the separator's body. Droplets of water are then impinged on the separator wall by centrifugal force and collected at the base of the separator.

The range Hypersep

Flanged and threaded models (in horizontal or vertical configuration) for air flow rates from 0.9 to 209.1 m³/min.

Models for greater air flow rates available on request.

Separators

Hiroshield protection:

all threaded models in aluminium feature unique Hiroshield surface protection treatment, applied both inside and outside.

Hiroshield ensures that Hypersep can withstand even the toughest industrial conditions.



Extensive range of condensate drains **Hyperdrain**



The patented seal mechanism prevent Hypersep from being accidentally opened during operation



Outlet thermometer for precision temperature control as option

Sight glass, standard up to STH021, for an easy verification of correct operation

Hypersep demister



Demister filter entirely in stainless steel which can be removed without removing the separator from the system for easier maintenance.

Very low pressure drops design

Operation demister separators

The saturated air at the separator inlet flows through the first demister where the drops of condensate are trapped. They coalesce and increase in size until they fall under gravity and collect at the bottom of the separator. The use of a second demister in series ensures maximum condensate separation efficiency.

The range Hypersep demister For air flow from 2 up to 46,7 m³/min

Technical data

Hypercool

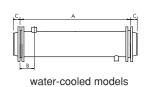
Model	Air flow		Connections		Max press.	Di	mensions (m	m)	Weight	
	m³/min	m³/h	air	water	barg	A	В	C	kg	
Water-cooled models with fixed tube-bundle										
WFN002	1,2	72	3/4"	3/8"	16	720	78	-	2,5	
WFN004	3,5	210	1 ½"	1/2"	16	980	85	-	5,5	
WFN007	6,5	390	1 ½"	3/4"	16	1000	95	-	8,5	
WFN009	9	540	2"	3/4"	16	1020	105	-	10,5	
WFN013	13	810	2"	3/4"	16	1050	120	-	15	
WFN018	18	1080	DN80	1"	12	900	95	52	22	
WFN027	27	1620	DN100	1 1/4"	12	900	115	54	28	
WFN036	36	2160	DN100	1 1/4"	12	900	115	54	34	
WFN050	50	3000	DN125	1 1/4"	12	1300	100	58	84	
WFN060	60	3600	DN150	1 1/4"	12	1300	100	58	105	
WFN090	90	5400	DN200	1 1/4"	12	1300	100	62	143	
Water-cool	ed models v	with remov	able tube-b	undle						
WRN003	3	180	1 ½"	1/2"	16	849	72	77	16	
WRN007	7	420	1 ½"	1/2"	16	1049	72	77	18	
WRN011	11	660	2"	3/4"	16	1299	122	82	22	
WRN016	16	960	2"	3/4"	16	1299	122	92	31	
WRN022	22	1320	DN100	1"	12	1299	122	55	40	
WRN028	28	1680	DN100	1"	12	1299	122	55	42	
WRN038	38	2280	DN125	1 1/4"	12	1299	123	58	61	
WRN050	50	3000	DN125	1 1/4"	12	1299	123	58	66	
WRN060	60	3600	DN150	1 1/4"	12	1299	115	58	82	
WRN090	90	5400	DN200	1 1/4"	12	1299	117	65	129	
WRN130	130	7800	DN250	1 1/4"	10	1299	116	71	192	
WRN170	170	10200	DN300	2"	10	1299	116	71	245	
WRN200	200	12000	DN350	2"	10	1299	118	71	330	

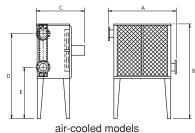
Air-cooled models

Model	Air flow		Air	max press.		Weight				
	m³/min	m³/h	conn.	barg	A	В	C	D	E	kg
ANS000	0,6	36	3/4"	16	360	794	216	522	476	7,5
ANS001	1,2	72	3/4"	16	430	895	277	522	476	11
ANS/T003	2,5	150	1 ½"	16	550	1140	403	657	567	22
ANS/T004	3,5	210	1 ½"	16	550	1140	403	657	567	28
ANT006	6	360	1 ½"	16	610	1336	453	753	663	30
ANT009	9	540	2"	16	702	1361	445	751	694	41
ANT014	14	840	2"	16	890	1523	500	815	756	75
ANT018	18	1080	DN80	12	1114	1857	560	892	892	85
ANT028	28	1680	DN100	12	1418	1807	560	892	792	134
ANT036	36	2160	DN100	12	1518	2075	580	690	690	190
ANT040	40	2400	DN150	9	1424	1983	1013	1780	1080	323
ANT048	48	2880	DN150	9	2550	1983	1013	1730	1130	478
ANT064	64	3840	DN200	9	2550	1983	1040	1730	1130	494
ANT075	75	4500	DN200	9	2550	1983	1040	1730	1130	514

Performances refer to models in standard materials, operating with clean cooler, with air at FAD 20°C / 1 bar A, and at the following working conditions: air suction 25°C/60%RH, 7 barg working pressure, 120°C compressed air inlet temperature (for water-cooled models), temperature approach between air outlet and water inlet (water-cooled models) or cooling air (air-cooled models) of ca. 10°C.

The performance of models with non standard materials may differ from those quoted above. Power supply for air-cooled models: ANS single-phase, ANT three-phase. On models with corresponding separator, the air outlet fitting may differ from that indicated above. For technical data for WFB afercoolers please contact your local Parker Hiross agent.





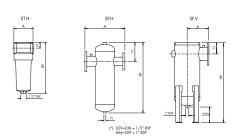
Free your Energy

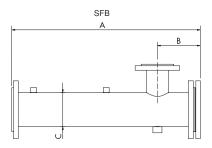
Technical data

Hypersep

Model	Air flow		Connections air/gas		Max Press.	Dimensions (mm)			Weight	
	m³/min	m³/h	in	out	barg	A	В	C	kg	
Threaded models										
STH001	0,9	54	3/8"	3/8"	16	89	267	24	1,1	
STH002	2,1	126	1/2"	1/2"	16	89	267	24	1,1	
STH003	3	180	3/4"	3/4"	16	89	267	24	1,1	
STH006	5,5	330	1"	1"	16	109	367	34	2,2	
STH009	9	540	1 1/4"	1 1/4"	16	109	367	34	2,2	
STH013	12,5	750	1 ½"	1 ½"	16	109	367	34	2,2	
STH021	21	1260	2"	2"	16	150	550	41	4,3	
STH040	40	2400	2 ½"	2 ½"	16	188	733	56	12,5	
STH046	46	2760	3"	3"	16	188	733	56	12,5	
Flanged horizontal models										
SFH029	29,4	1764	DN80	DN80	16	400	720	200	28	
SFH030	30	1800	DN100	DN80	16	400	720	200	29	
SFH037	36,6	2196	DN100	DN100	16	460	880	230	48	
SFH038	38	2280	DN125	DN100	16	460	880	230	49	
SFH066	65,6	3936	DN125	DN125	16	550	980	260	55	
SFH067	67	4020	DN150	DN125	16	550	980	260	56	
SFH088	88,4	5304	DN150	DN150	16	570	1060	290	82	
SFH089	89	5340	DN200	DN150	16	570	1060	290	85	
SFH097	97,1	5826	DN200	DN200	16	660	1160	320	126	
SFH142	141,9	8514	DN250	DN200	10	680	1255	351	148	
SFH180	179,5	10770	DN300	DN200	10	750	1455	390	160	
SFH209	209,1	12546	DN350	DN200	9	830	1655	430	205	
Flanged ver										
SFV029	29,4	1764	DN80	DN80	16	200	904	134	29	
SFV037	36,6	2196	DN100	DN100	12	230	1051	151	50	
SFV066	65,6	3936	DN125	DN125	12	275	1131	171	57	
SFV088	88,4	5304	DN150	DN150	12	285	1195	185	84	
SFV097	97,1	5826	DN200	DN200	12	330	1295	215	90	
SFV142	141,9	8514	DN250	DN200	10	340	1392	242	120	
SFV180	179,5	10770	DN300	DN200	10	375	1575	265	145	
SFV209	209,1	12546	DN350	DN200	9	415	1763	293	185	
Demister models										
SFB120	2	120	DN125	DN50	1	785	191	133	35	
SFB220	3,7	220	DN150	DN100	1	932	212	168,3	42	
SFB300	5	300	DN150	DN125	1	936	214	193,7	58	
SFB500	8,3	500	DN200	DN150	1	1422	285	273	105	
SFB700	11,7	700	DN250	DN200	1	1609	285	323,9	140	
SFB1000	16,7	1000	DN300	DN200	1	1610	285	355,6	180	
SFB1600	26,7	1600	DN350	DN250	1	18880	305	457	240	
SFB2000	33,3	2000	DN450	DN300	1	2130	355	508	310	
SFB2400	4Ó	2400	DN500	DN350	1	2335	390	609,6	400	
SFB2800	46,7	2800	DN500	DN400	1	2155	415	609,6	435	

For STH/SFH/SFV performances refer to air at FAD 20°C/1 bar A, and at the following working conditions: air suction 25°C / 60%RH, 7 barg working pressure, 35°C compressed air inlet temperature, 7kPa pressure drop. STH in aluminium, SFH/SFV in carbon steel. For SFB performances refer to models operating with clean separator, gas flow at 20°C/1bar A. Nominal working conditions: 60% CH4, 35% CO2, 5% other gases, working pressure 0,2 barg, average pressure drop 1 kPa (± 0,3 kPa). Available on request models for special applications or in other materials.





Data contained in this publication is to be considered as indicative only. The manufacturer reserves the right to modify data without prior notice.

The Parker Hiross solutions

www.dh-hiross.com sales.dhh@parker.com

Parker Hiross S.p.A.

Strada Z.I. 4 - 35020 S. Angelo di Piove (PD) - ITALY - tel.: +39 049 9712111 - fax: +39 049 9701911

